

Kavayitri Bahinabai Chaudhari North Maharashtra University, Jalgaon

http://nmuj.digitaluniversity.ac Jalgaon-425001, Maharashtra,(India)

Result Statistics Report

May-2022 Exam Event B.A.(with credits) - Regular - under CBCS [June-2019] Pattern(No Branch)- T.Y. B.A. - Sem-VI

College:

(210027)Pimpalner Education Society's Karmvir A.M. Patil Arts, Commerce, Late Annasaheb N.K. Patil Science College

Near Police Station Pimpalner 424306

Result Statistics Note: Percentage calculation done according to the formula: (Count of Students in a category * 100) / Total number of students Percentage 1 Total Count of students appeared for examination (2+3) 38 2 Total Count of students with result declared (4+5+6+7) 38 100.00 Total Count of student with result held back (Out of 8,9,10,11,12) 3 0 0.00 Results declared Count of Passed students 20 52.63 5 Count of Failed students 18 47.37 6 Count of Failed ATKT students 0 0.00 7 Count of Absent students 0 0.00 Result Held back students 8 Count of students with result held back due to Unfair Means 0 0.00 9 Count of students with result held back due to Missing Data 0 0.00 10 Count of detained students 0 0.00 11 Count of students with result Explicitly Held Back 0 0.00 12 Count of Paper Not Opted students 0 0.00 Passed students 13 Count of students passed in A 9 3.38 14 Count of students passed in A+ 10 3.76 Count of students passed in O 1 0.38 **Provisionally Eligible Students** 17 Count of students with Provisional Eligibility 5.26 Unfair means cases 18 Count of students with Performance Annulled and Excluded from Examination 0 0.00 19 Count of students with No Punishment 0 0.00

Report Generated by: agghatmale on 12-Aug-2023 1:16:17

'A' Grade
NAAC
Re-Accredited
(3rd Cyclo)

Page 117 of 184



Kavayitri Bahinabai Chaudhari North Maharashtra University, Jalgaon http://nmuj.digitaluniversity.ac

Jalgaon-425001, Maharashtra,(India)

Result Statistics Report

May-2022 Exam Event B.Com.(with credits) - Regular - under CBCS [June-2019] Pattern(No Branch)- T.Y. B.Com - Sem-VI

College:

(210027)Pimpalner Education Society's Karmvir A.M. Patil Arts, Commerce, Late Annasaheb N.K. Patil Science College

Near Police Station Pimpalner 424306

Result Statistics

Note: Percentage calculation done according to the formula: (Count of Students in a category * 100) / Total number of students

Total Count of student with result held back (Out of 8,9,10,11,12) Results declared Count of Passed students Count of Failed ATKT students Count of Absent students Count of Absent students Count of students with result held back due to Unfair Means Count of students with result held back due to Missing Data Count of students with result Explicitly Held Back Count of Students with result Explicitly Held Back Count of Paper Not Opted students Passed students Count of students passed in A Count of students passed in A+ Count of students passed in B+		e:Percentage calculation done according to the formula: (Count of Students in a category * 10	Count	Percentage
Total Count of students with result held back (Out of 8,9,10,11,12) Count of Passed students Count of Failed students Count of Failed students Count of Failed ATKT students Count of students with result held back due to Unfair Means Count of students with result held back due to Unfair Means Count of students with result held back due to Missing Data Count of students with result Explicitly Held Back Count of Paper Not Opted students Passed students Count of students passed in A Count of students passed in B+ Count of students passed in B+ Count of students with Provisional Eligibility Onfair means cases Count of students with Performance Appulled and Excluded from Explicit times.	1	Total Count of students appeared for examination (2+3)	31	
Results declared 4	2	Total Count of students with result declared (4+5+6+7)	31	100.00
Count of Passed students Count of Failed Students Count of Failed ATKT students Count of Absent students Count of Absent students Count of Students with result held back due to Unfair Means Count of students with result held back due to Unfair Means Count of Students with result held back due to Missing Data Count of detained students Count of detained students Count of Students with result Explicitly Held Back Count of Paper Not Opted students Passed students Count of students passed in A Count of students passed in A+ Count of students passed in B+ Count of students with Provisional Eligibility Ountair means cases Count of students with Provisional Eligibility Ountair means cases	3	Total Count of student with result held back (Out of 8,9,10,11,12)	0	0.00
Count of Failed students Count of Failed ATKT students Count of Absent students Count of Absent students Count of Students with result held back due to Unfair Means Count of students with result held back due to Missing Data Count of students with result held back due to Missing Data Count of students with result Explicitly Held Back Count of Students with result Explicitly Held Back Count of Paper Not Opted students Passed students Count of students passed in A Count of students passed in A+ Count of students passed in B+ Count of students with Provisional Eligibility Ountair means cases Count of students with Performance Appulled and Excluded from Explicitly in the provisional Students with Performance Appulled and Excluded from Explicitly in the provisional Students with Performance Appulled and Excluded from Explicit in the provisional Students with Performance Appulled and Excluded from Explicit in the provisional Students with Performance Appulled and Excluded from Explicit in the provisional Students with Performance Appulled and Excluded from Explicit in the provisional Students with Performance Appulled and Excluded from Explicit in the provisional Students with Performance Appulled and Excluded from Explicit in the provisional Students with Performance Appulled and Excluded from Explicit in the provisional Students with Performance Appulled and Excluded from Explicit in the provisional Students with Performance Appulled and Excluded from Explicit in the provisional Students with Performance Appulled and Excluded from Explicit in the provisional Students in the provisional S	Res	ults declared		
Count of Failed ATKT students Count of Absent students Count of Students with result held back due to Unfair Means Count of students with result held back due to Missing Data Count of students with result held back due to Missing Data Count of detained students Count of students with result Explicitly Held Back Count of Paper Not Opted students Passed students Count of students passed in A Count of students passed in A+ Count of students passed in B+ Count of students passed in B+ Count of students passed in B+ Count of students with Provisional Eligibility Ountain means cases Count of students with Provisional Eligibility Ountain means cases	4	Count of Passed students	11	35.48
7 Count of Absent students 8 Count of students with result held back due to Unfair Means 9 Count of students with result held back due to Missing Data 10 Count of detained students 11 Count of students with result Explicitly Held Back 12 Count of Paper Not Opted students 13 Count of students passed in A 14 Count of students passed in A+ 15 Count of students passed in B+ 16 Count of students with Provisional Eligibility 17 Count of students with Provisional Eligibility 18 Count of students with Performance Appulled and Expluded from Expansions 18 Count of students with Performance Appulled and Expluded from Expansions 19 Count of students with Performance Appulled and Expluded from Expansions 10 Count of students with Performance Appulled and Expluded from Expansions 11 Count of students with Performance Appulled and Expluded from Expansions 12 Count of students with Performance Appulled and Expluded from Expansions 13 Count of students with Performance Appulled and Expluded from Expansions 14 Count of students with Performance Appulled and Expluded from Expansions 15 Count of students with Performance Appulled and Expluded from Expansions 16 Count of students with Performance Appulled and Expluded from Expansions 17 Count of students with Performance Appulled and Expluded from Expansions 18 Count of students with Performance Appulled and Expluded from Expansions 19 Count of students with Performance Appulled and Expluded from Expansions 10 Count of students with Performance Appulled and Expluded from Expansions 10 Count of students 10 Count of students with Performance Appulled and Expluded from Expansions 10 Count of students 10 Count of students 10 Count of students 11 Count of students 12 Count of students 12 Count of students 13 Count of students 14 Count of students 15 Count of students 16 Count of students 17 Count of students 18 Count of students 18 Count of students 19 Count of students 19 Count of students 19 Count of students 10 Count of students 10 Count of students 10 Count of students 10 Count of	0	Count of Failed students	20	64.52
Result Held back students 8	6	Count of Failed ATKT students	0	0.00
Result Held back students Count of students with result held back due to Unfair Means Count of students with result held back due to Missing Data Count of detained students Count of students with result Explicitly Held Back Count of Paper Not Opted students Passed students Count of students passed in A Count of students passed in A+ Count of students passed in B+ Count of students passed in B+ Count of students passed in B+ Count of students with Provisional Eligibility Onfair means cases Count of students with Performance Appulled and Expluded from Eventration	7	Count of Absent students	0	0.00
8 Count of students with result held back due to Unfair Means 9 Count of students with result held back due to Missing Data 0 Count of detained students 0 Count of students with result Explicitly Held Back 10 Count of students with result Explicitly Held Back 11 Count of Paper Not Opted students 12 Count of Paper Not Opted students 13 Count of students passed in A 14 Count of students passed in A+ 15 Count of students passed in B+ 16 Count of students passed in B+ 17 Count of students with Provisional Eligibility 18 Count of students with Provisional Eligibility 19 Count of students with Provisional Eligibility 10 Count of students with Performance Annulled and Excluded from Exercication	Resi	ult Hold back students		
Count of detained students Count of students with result Explicitly Held Back Count of Paper Not Opted students Passed students Count of students passed in A Count of students passed in A+ Count of students passed in B+ Count of students passed in B+ Count of students passed in B+ Count of students with Provisional Eligibility Ount of students with Provisional Eligibility Count of students with Performance Annulled and Explicit from Expensions in the students with Performance Annulled and Explicit from Expensions in the students with Performance Annulled and Explicit from Expensions in the students with Performance Annulled and Explicit from Expensions in the students with Performance Annulled and Explicit from Expensions in the students with Performance Annulled and Explicit from Expensions in the students with Performance Annulled and Explicit from Expensions in the students with Performance Annulled and Explicit from Expensions in the students with Performance Annulled and Explicit from Expensions in the students with Performance Annulled and Explicit from Expensions in the students with Performance Annulled and Explication in the students with	8		0	0.00
Count of students with result Explicitly Held Back Count of Paper Not Opted students Passed students Count of students passed in A Count of students passed in A+ Count of students passed in B+ Count of students with Provisional Eligibility O Diffair means cases Count of students with Performance Appulled and Explicit from Exercises in Explications Count of students with Performance Appulled and Explications Count of students with Performance Appul	9	Count of students with result held back due to Missing Data	0	0.00
Passed students Count of Students passed in A Count of students passed in A+ Count of students passed in B+ Count of students with Provisional Eligibility Junfair means cases Count of students with Performance Annulled and Evoluded from Evolute from Evolute from Evoluded from Evoluded from Evoluded from Evoluded from Evoluded from Evoluded fr	10	Count of detained students	0	0.00
Passed students Count of students passed in A Count of students passed in A+ Count of students passed in B+ Count of students passed in B+ Count of students passed in B+ Count of students with Provisional Eligibility One Diffair means cases Count of students with Performance Annulled and Excluded from Exemination	11	Count of students with result Explicitly Held Back	0	0.00
Count of students passed in A Count of students passed in A+ Count of students passed in B+ Count of students passed in B+ Count of students passed in B+ Count of students with Provisional Eligibility One of students with Provisional Eligibility Count of students with Performance Annualled and Evoluted from Evoluted	12	Count of Paper Not Opted students	0	0.00
Count of students passed in A+ Count of students passed in B+ Count of students passed in B+ Count of students Count of students with Provisional Eligibility Count of students with Provisional Eligibility Count of students with Performance Annulled and Excluded from Exemination	7	Passed students		-
Count of students passed in B+ Count of students Provisionally Eligible Students Count of students with Provisional Eligibility Unfair means cases Count of students with Performance Annulled and Excluded from Exemination	13	Count of students passed in A	7	2.97
7 Count of students with Provisional Eligibility 0 Unfair means cases 8 Count of students with Performance Annulled and Excluded from Exemination	14	Count of students passed in A+	2	0.85
7 Count of students with Provisional Eligibility 0 Unfair means cases 8 Count of students with Performance Appulled and Excluded from Exemination	15	Count of students passed in B+	2	0.85
Unfair means cases 8	rovi	sionally Eligible Students		
Unfair means cases 8	7	Count of students with Provisional Eligibility	0	0.00
8 Count of students with Performance Annulled and Excluded from Examination 0	Jnfa	ir means cases		
	8	Count of students with Performance Annulled and Excluded from Examination	0	0.00
9 Count of students with No Punishment 0	9	Count of students with No Punishment		0.00

Report Generated by: RMS on 10-Aug-2023 4:12:53



826663	200000				and participated to the	THOUSE THE	
CONTROL OF THE PARTY OF THE PAR	826688					Marie III. April	
Failed Stud	ent B				-		10 10
826662	826665	826677	826678	826681	200000		
Failed Stud	ent B+		020070	020001	826686	826689	
826676	826691		and development in				
Failed Stud	ent C						
826664	826666	826667	826671	900070			
Failed Stude	ent F	1 3 3 3 3 3	020071	826673	826684	826687	
826668	826672						
Students pa	ssed in A						
326670	826674	826675	826679				
Students pa	ssed in A+	020070	020079	826682	826685	826690	
326661	826669					- Victoria	
Students pa			The Residence of the Section of the				
326680							The same of the sa





Kavayitri Bahinabai Chaudhari North Maharashtra University, Jalgaon http://nmuj.digitaluniversity.ac Jalgaon-425001, Maharashtra,(India)

Result Statistics Report

May-2022 Exam Event B.Sc.(with credits) - Regular - under CBCS [June-2019] Pattern(No Branch)- TY B.Sc. - Sem-VI


College:


(210027)Pimpalner Education Society's Karmvir A.M. Patil Arts, Commerce, Late Annasaheb N.K. Patil Science College

Near Police Station Pimpalner 424306

Result St	tatisti	CS
-----------	---------	----

		Count	Percentage	
1	Total Count of students appeared for examination (2+3)	44		
2	Total Count of students with result declared (4+5+6+7)	42	95.45	
3	Total Count of student with result held back (Out of 8,9,10,11,12)	2	4.55	
est	ilts declared			
A	Count of Passed students	32	72.73	
5	Count of Failed students	10	22.73	
6	Count of Failed ATKT students	0	0.00	
7	Count of Absent students	0	0.00	
Resu	It Held back students			
8	Count of students with result held back due to Unfair Means	0	0.00	
9	Count of students with result held back due to Missing Data	0	0.00	
0	Count of detained students	0	0.00	
1	Count of students with result Explicitly Held Back	2	4.55	
2	Count of Paper Not Opted students	0	0.00	
	Passed students			
13	Count of students passed in A+	23	8.33	
14	Count of students passed in O	9	3.26	
rov	sionally Eligible Students			
7	Count of students with Provisional Eligibility			
Jnfa	ir means cases			
8	Count of students with Performance Annulled and Excluded from Examination	0	0.0	
9	Count of students with No Punishment	0	0.0	





46537	346542	346544	346549	346559		
46529						
		4			A 1-9-1-1-1-1	
1 A+						
46523	346524	346525	346527	346530	346532	346533
46535	346538	346540	346541	346548	346551	346552
46554	346555	346558	346561	346563	346564	
1 0						
46536	346539	346545	346546	346550	346556	346557
neld back						
46547						
֡֡֜֜֜֜֜֜֜֜֜֜֜֜֜֜֜֜֜֜֜֜֜֜֜֜֜֜֜֜֜֜֜֜֜֜֜	46523 46535 46554 1 O 46536	1 A+ 46523 346524 46535 346538 46554 346555 1 O 46536 346539	1 A+ 46523 346524 346525 46535 346538 346540 46554 346555 346558 1 O 46536 346539 346545	1 A+ 46523 346524 346525 346527 46535 346538 346540 346541 46554 346555 346558 346561 1 O 46536 346539 346545 346546	1 A+ 46523 346524 346525 346527 346530 46535 346538 346540 346541 346548 46554 346555 346558 346561 346563 1 O 46536 346539 346545 346546 346550	1 A+ 46523 346524 346525 346527 346530 346532 46535 346538 346540 346541 346548 346551 46554 346555 346558 346561 346563 346564 1 O 46536 346539 346545 346546 346550 346556



Kavayitri Bahinabai Chaudhari North Maharashtra University, Jalgaon April, 2022

RESULT OF THE T.Y.B.Sc.(JUNE-2016) Exam Held in APRIL,2022

Page:

2

College: 210027 PES'S Karm.A.M.Patil Arts,Com.&Kai.Annasa.N.K.Patil Sci.Senior College,Pimpalner

Fail:	Roll Numbers Result Statistics	Candidates
	Fail	2
	Total Candidates	2
	Absent	0
	Appeared	2
	Passed	0
	Pass% to Appeared	0.00

Kavayitri Bahinabai Chaudhari North Maharasht 14 Aug. 2022.



Kavayitri Bahinabai Chaudhari North Maharashtra University, Jalgaon April, 2022

RESULT OF THE T.Y.B.Sc. Exam Held in APRIL,2022

Page:

2


College: 210027 PES'S Karm.A.M.Patil Arts,Com.&Kai.Annasa.N.K.Patil Sci.Senior College,Pimpalner

33.33

B+	Grade: Roll Numbers Result Statistics	Candidates
	B+ Grade Fail	1 2
	Total Candidates Absent	3
	Appeared Passed	3

Kavayitri Bahinabai Chaudhari North Maharasht 14 Aug. 2022.

Pass% to Appeared



4